

BREAKER MODEL



CONTINUOUS SPRAY

Perfection Line

The pressured air coming from the compressor by a special air line inside the breaker is sent between the piston and the tool to push away the water. Therefore it prevents damage to the breaker and the excavator.

Membrane and Accumulator

With its highly resilient accumulator and membrane, our breakers impact with the same energy on every single stroke, thus providing maximum efficiency even when working on the hardest materials.

MORE DURABLE

Dual Retainers

Dual retainer design makes sure that the tool impacts with more balance.

Wearing Plates

Our breakers have longer lifetimes thanks to their highly resilient wearing plates which were specially designed for operating conditions.

MORE RELIABLE

Minimum Vibration

Minimum vibration and maximum performance with our excellent impact absorbant vibration buffers and polyurethane-covered tie-rods.

Hydraulic Cushioning

If the breaker blank-fires during operation, thanks to our hydraulic cushioning feature the piston won't hit the cylinder, therefore prolonging the lifetimes of the components.





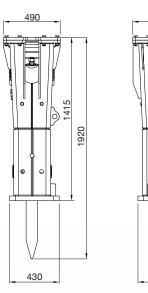


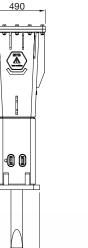


TECHNICAL INFORMATION

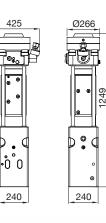
95 UW

Operating weight (a) kg	950	
Oil Flow I/min	70~120	
Impact Rate (b) bpm	360~630	
Operating Pressure (c) bar	125~130	
Input power (d) kW	14.6~26	
Relief Pressure bar	190	
Back Pressure Max. bar	8	
Tool Diameter mm	100	
Noise Level (e) LWA (dB)	128	
Carrier Weight (f) t 10~16		





365



D

(a) It includes the approximate weight of the breaker, bracket, standard tool and hose weights.

(b) Actual impact frequency depends on the oil flow, oil viscosity, temperature and the material to be broken.

(c) Actual pressure depends on the oil flow, oil viscosity, temperature, material to be broken and the return pressure.

(d) Input power directly effects fuel consumption. Low input power (kW) requirement

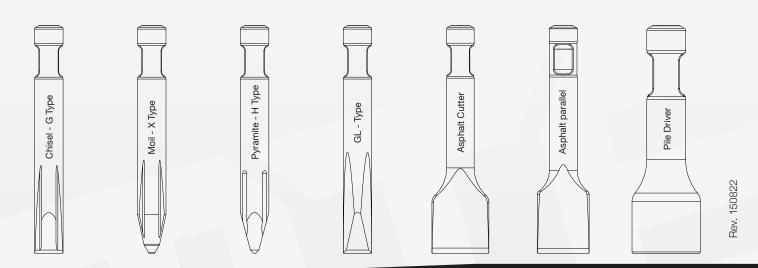
means low fuel consumption.

(e) Guaranteed sound power testing results according to directive 2000/14/EC (Guaranteed dB(A)=Measured Value +3 dB). (f) If the carrier machine is out of the optimum range, ask the carrier machine manufacturer for allowed attachment weight.

TOOL PROPERTIES

	Pyramid	Moil	Chisel	Blunt
Operating Principle				
Key Properties	• Breaking in four directions • General demolition	• Breaking in all directions • Suitable for general use	 Breaking in two directions Suitable for general purpose by demolition 	 Good energy transfer Demolition – Impact breaking

SPECIAL TOOLS





Factory Bahçelievler OSB Mh. 11. Cd. No: 4A 59510 Kapaklı / Tekirdağ - TURKEY +90 282 768 25 00 www.mtbbreakers.com - info@inanmakina.com



WARNING!: The visuals and the information in this brochure are standard or optional depending on the version of the product. INAN MAKINA A.Ş. saves the right to modify the values and designs shown in this brochure without notice.