

# **BREAKER MODEL**

# **705 UW**

# **CONTINUOUS SPRAY**

#### **Perfection Line**

The pressured air coming from the compressor by a special air line inside the breaker is sent between the piston and the tool to push away the water. Therefore it prevents damage to the breaker and the excavator.

#### **Membrane and Accumulator**

With its highly resilient accumulator and membrane, our breakers impact with the same energy on every single stroke, thus providing maximum efficiency even when working on the hardest materials.

# **MORE DURABLE**

#### **Dual Retainers**

Dual retainer design makes sure that the tool impacts with more balance.

## **Wearing Plates**

Our breakers have longer lifetimes thanks to their highly resilient wearing plates which were specially designed for operating conditions.

## **MORE RELIABLE**

#### **Minimum Vibration**

Minimum vibration and maximum performance with our excellent impact absorbant vibration buffers and polyurethane-covered tie-rods.

### **Hydraulic Cushioning**

If the breaker blank-fires during operation, thanks to our hydraulic cushioning feature the piston won't hit the cylinder, therefore prolonging the lifetimes of the components.













# **TECHNICAL INFORMATION**

#### **705 UW**

Operating weight (a) kg	7150	
Oil Flow I/min	250~350	
Impact Rate (b) bpm	250~350	
Operating Pressure (c) bar	155~160	
Input power (d) kW	64.6~93.3	
Relief Pressure bar	220	
Back Pressure Max. bar	8	
Tool Diameter mm	210	
Noise Level (e) LWA (dB)	128	
Carrier Weight (f) t	65~100	

(a) It includes the approximate weight of the breaker, bracket, standard tool and hose weights.

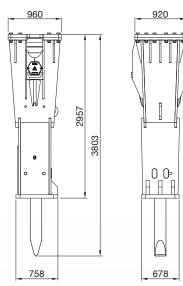
(b) Actual impact frequency depends on the oil flow, oil viscosity, temperature and the material to be broken.

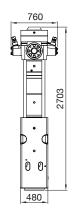
(c) Actual pressure depends on the oil flow, oil viscosity, temperature, material to be broken and the return pressure.

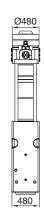
(d) Input power directly effects fuel consumption. Low input power (kW) requirement means low fuel consumption.

(e) Guaranteed sound power testing results according to directive 2000/14/EC (Guaranteed dB(A)=Measured Value +3 dB).

(f) If the carrier machine is out of the optimum range, ask the carrier machine manufacturer for allowed attachment weight.







# **TOOL PROPERTIES**

	Pyramid	Moil	Chisel	Blunt
Operating Principle				
Key Properties	Breaking in four directions     General demolition	Breaking in all directions     Suitable for general use	Breaking in two directions     Suitable for general     purpose by demolition	Good energy transfer     Demolition – Impact breaking

# **SPECIAL TOOLS**















150000





